Intervention Group Reward Chart

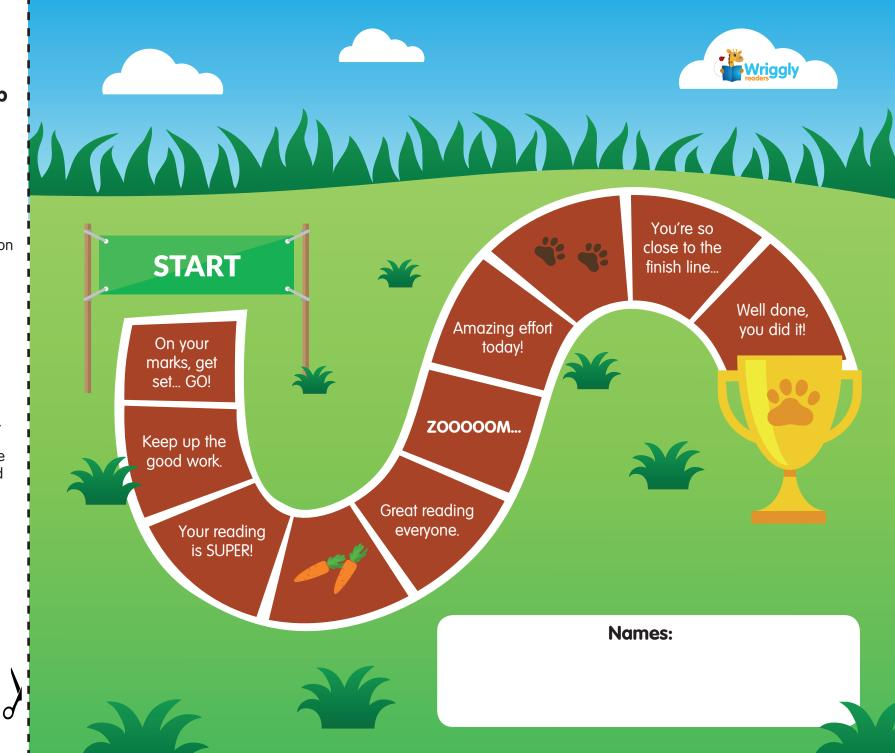
Instructions

Cut out the superhero counter below and stick it on the first square.


Every time your group completes a Wriggly Readers session, move the counter one square along the race track.

When your group reaches the trophy at the finish line, reward each child with a signed superhero certificate and sticker for all their hard work!













S

t

p

d

90



k	ck	e	U
	h	b	f
ff			SS





ZZ

ch sh th ng



ai ee igh oa oo ar or ur ow oi ear air




ure	er
-----	----


















































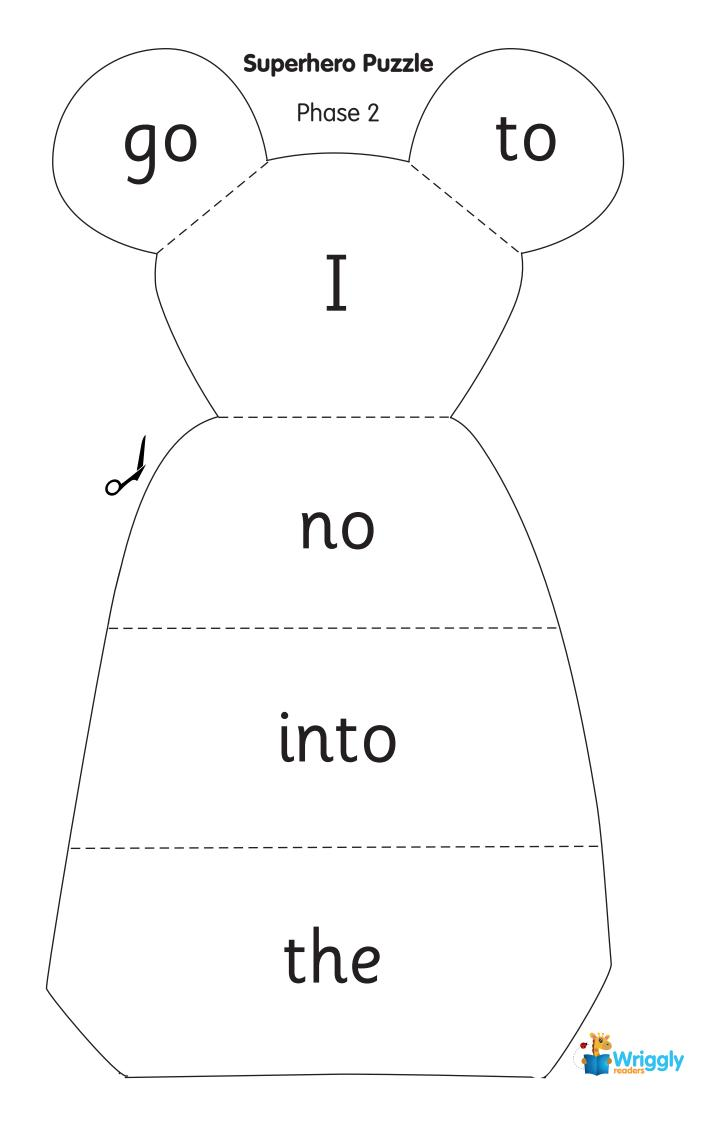


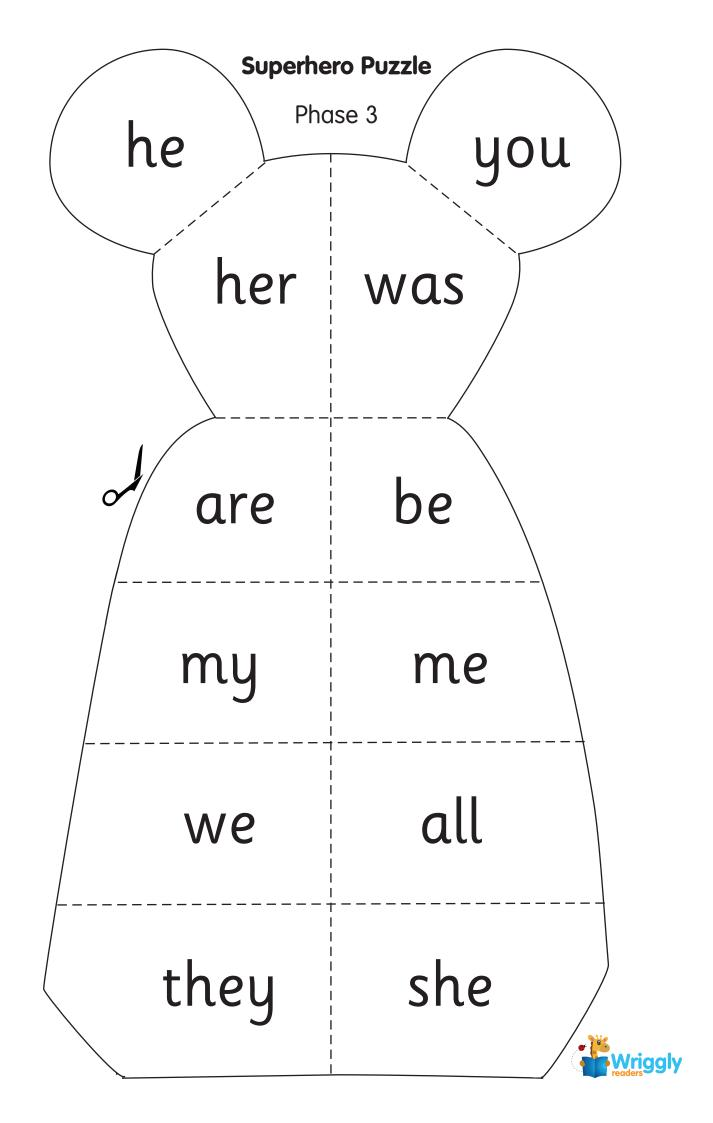


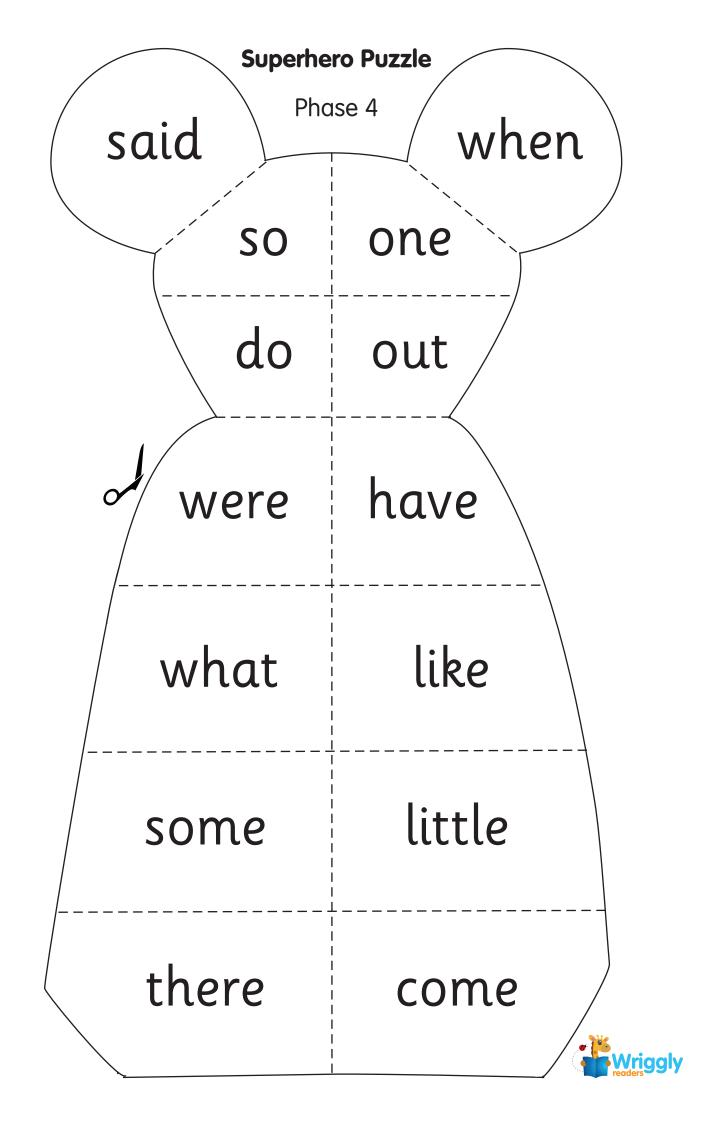














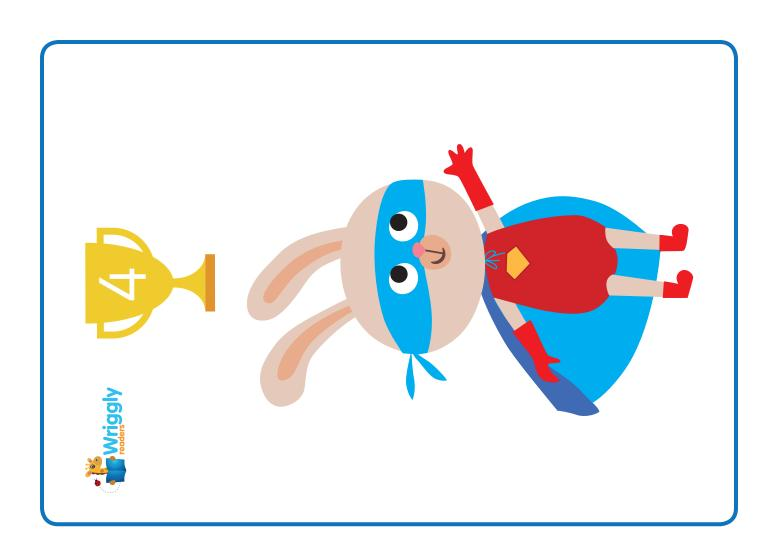


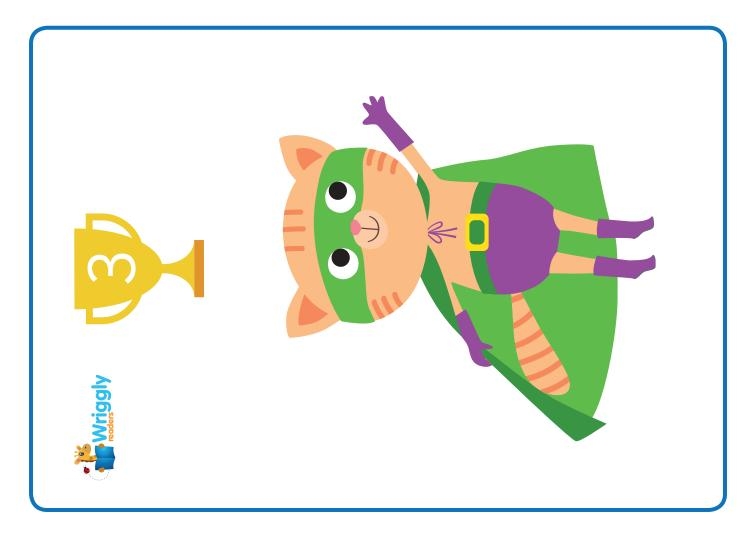
Superhero Olympics Game

Command	Action	
"On your marks, get set GO!"	Children run to a numbered picture and	
	put the sentence together as a group	
Superheroes r - u - n	Run around the space	
Superheroes do star j - u - m - p - s	Star jumps on the spot	
Superheroes fly up and d - ow - n	Move high on tiptoes and low near the ground	
Superheroes s - k - i - p	Skip around the space	
Superheroes run f - a - s - t	Run fast, being careful to dodge others	
Superheroes j - o - g	Jog around the space	
Superheroes s - p - r - i - n - t	Sprint fast, being careful to dodge others	
Superheroes f - l - y	Pretend to fly around with one arm out in front	
Superheroes run on the s - p - o - t	Run on the spot	
Superheroes s - w - i - m	Pretend to swim around the space	
Superheroes put on your m - a - s - k	Pretend to put on a mask	
Superheroes put on your b - oo - t - s	Pretend to put on boots	
Superheroes hop on one I - e - g	Hop on one leg	
Superheroes run after the r - a - t	Run on the spot	
Superheroes have a r - e - s - t	Lie down on the floor	
Superheroes jump left and r - igh - t	Zig zag in and out	
Superheroes jump qu - i - ck	Jump on the spot as fast as they can go	













COD



3 - 50

at





ロロ

U

d

U



fit Pt **D**



et

Cars



Level (

dash fit Reed Will **O** to



Level (

dinner cat nas for p00 She



thin are ears ang ond

Level 2

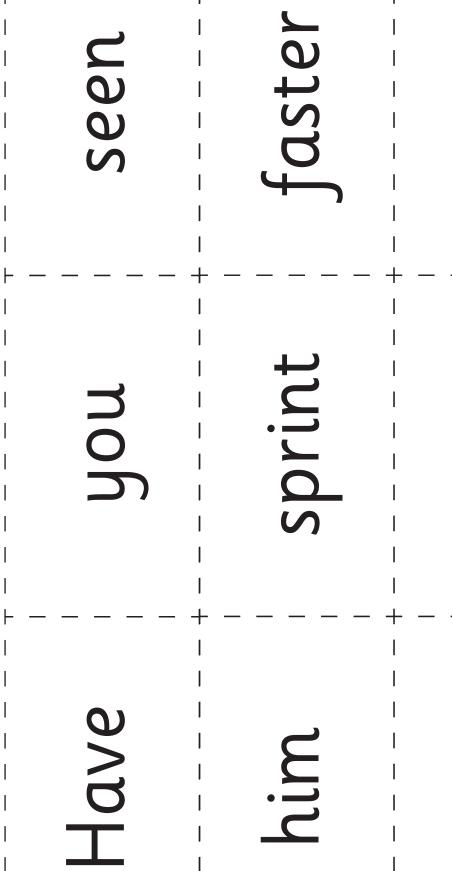




Level (3

finger! with can hamster trains one This lust





train?

than







mask like green belt? noh and her 0()

Level 3





Level 3

when	d	lunch?
happens	chomps	for
What	She	carrot











Cut out the words and stick them in the right order underneath the picture.



rat

is

The

bad.





Cut out the words and stick them in the right order underneath the picture.



0

can

dog

run.

The





Cut out the words and stick them in the right order underneath the picture.



				l	
 	 _	 	 _	 -	

will

up

shed.

pick


a

He





Cut out the words and stick them in the right order underneath the picture.



0

zoom | will

the

He

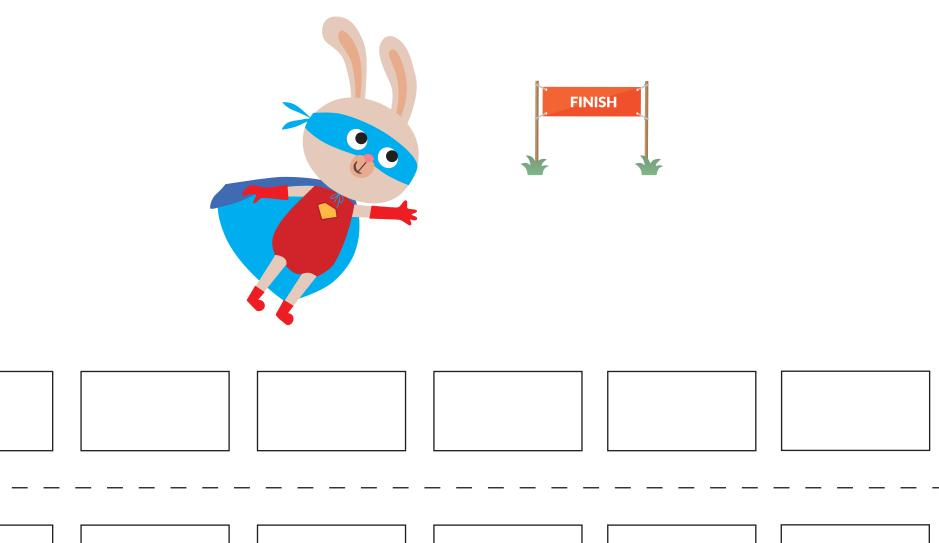
path.

down





Cut out the words and stick them in the right order underneath the picture.



flag.

is

Chomper

the

to

speeding





Cut out the words and stick them in the right order underneath the picture.



	- 1	- 1		ı	

<u>~</u>

little

is

This

strong.

SO

hamster





Think of your own sentence for the picture and write it underneath.







Think of your own sentence for the picture and write it underneath.

